



S12-180AGM-RE





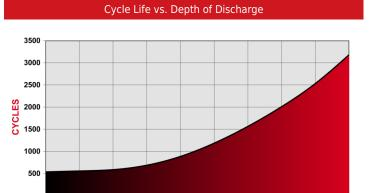
82.5 49.1 38.7 26.2 17.9 14.4

Series	AGM-S		Warranty		See	Warra	nty T	erms		
Volts	12		BCI		SPEC	2				
Cells	6									
Terminal Type			M8							
Included Hardware			M8 stainless bolts & washers							
Size & Thread			M8							
			Charge							
Charge Voltage Range			14.7V @ 25°C (77°F)							
Float Voltage Range			13.8V @ 25°C (77°F)							
Recommended Charge Current		rent	35 A							
Maximum Charge Current			45 A							
Self-Discharge Rate			Less than 2% per month at 25°C (77°F)							
Internal Resistance			4.4 mΩ							
Capacity										
Cold Crank Amps (CCA) 0°F / -18°C			°C					715		
Capacity Affect by Temperature					40°C	25	-	0°C (32°F)	-15°C (5°F)	
					102%	, ,	0%	85%	65%	
						_				
	r Rate	C	apacity / A		our			ent / Al	4PS	
@ 100 H	Hour Rate	180		Н			1.8 A			
@ 20 H	lour Rate		163 A	163 AH			8.15 A			
@ 10 H	lour Rate	154		чн			15.4 A			
@ 5 H	our Rate		138 A	Н			2	7.6 A		
Cut Off Voltage Constant Current Discharge										
	1.75.100			1 hr	2 hr	3 hr	5 hr	8 hr	10 hr	
1.75 VPC				82.5	40.1	39.7	26.2	170	144	

Specifications								
rstern	Weight	44.5 kg	98.1 lbs					
Certified System	Length	48.3 cm	19.01"					
SAI GLOBAL	Width	17.0 cm	6.69"					
ISO 9001 Quality	Height Inc. Term.	24.1 cm	9.49"					

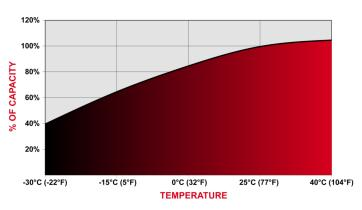
Product measurements & weights are calculated based on sample data. Individual specifications are subject to vary due to the manufacturing process & battery components.

Container	ABS
Cover	ABS
Handles	Rope / Plastic Handle

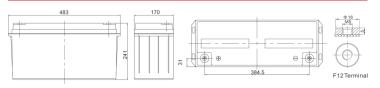


100% 90% 80% 70% 60% 50% 40% 30% 20% 10% DEPTH OF DISCHARGE





Detailed Illustration



Rev.#1 | October 2023